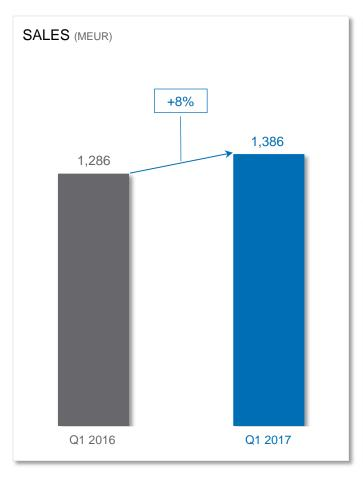


ANDRITZ GROUP: results for Q1 2017

May 4, 2017

Group sales

Increase mainly due to PULP & PAPER and METALS



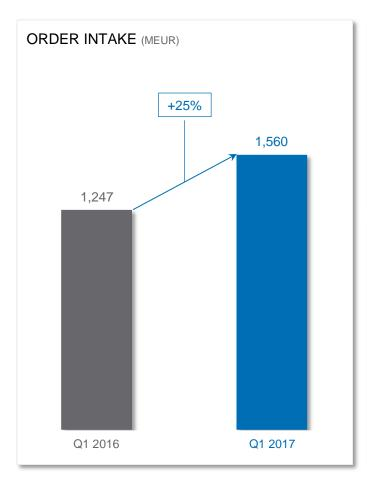


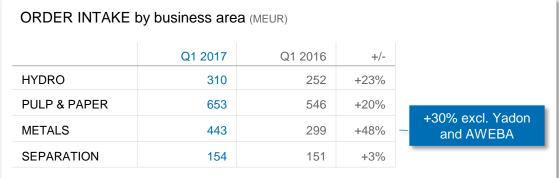




Group order intake: favorable development,

especially in PULP & PAPER and METALS

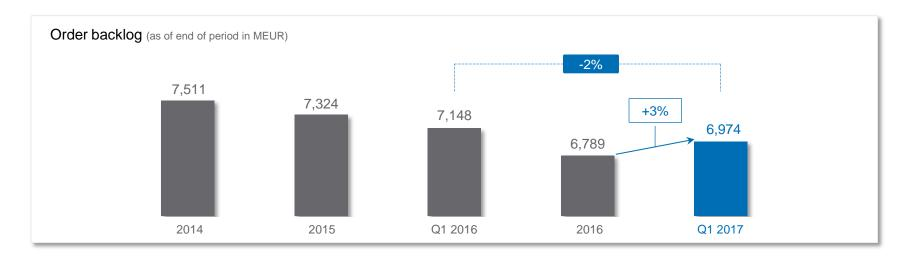






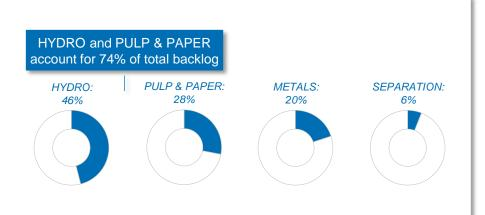


Group order backlog remains at solid level



Order backlog by business area (as of end of period in MEUR)

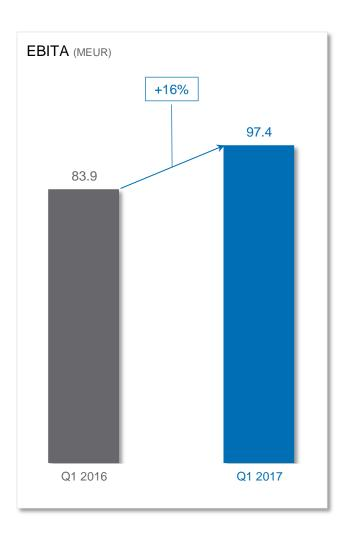
	Q1 2017	Q1 2016	+/-
HYDRO	3,184	3,441	-7%
PULP & PAPER	1,979	2,045	-3%
METALS	1,424	1,291	+10%
SEPARATION	387	371	+4%



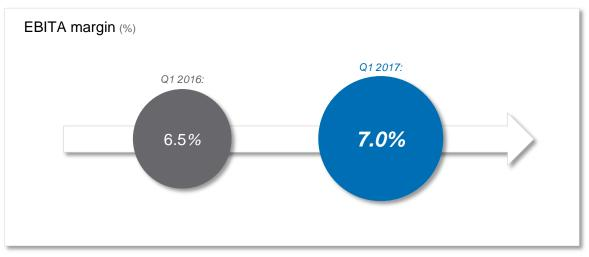


Earnings and profitability: favorable development

due to PULP & PAPER, METALS, and SEPARATION



- EBITA, at 97.4 MEUR, increased by 16.1% versus Q1 2016 (83.9 MEUR), thus growing stronger than sales.
- As a consequence, GROUP profitability increased to 7.0% (Q1 2016: 6.5%).
- While profitability increased in PULP & PAPER, METALS and SEPARATION, it decreased slightly in HYDRO, mainly due to lower sales.





Key figures Q1 2017 at a glance

	Unit	Q1 2017	Q1 2016	+/-	2016
Order intake	MEUR	1,560.0	1,247.4	+25.1%	5,568.8
Order backlog (as of end of period)	MEUR	6,974.2	7,147.6	-2.4%	6,789.2
Sales	MEUR	1,386.2	1,285.6	+7.8%	6,039.0
EBITDA	MEUR	120.7	106.7	+13.1%	542.4
EBITA	MEUR	97.4	83.9	+16.1%	442.1
EBIT	MEUR	86.9	74.2	+17.1%	385.8
EBT	MEUR	90.3	74.9	+20.6%	398.4
Financial result	MEUR	3.4	0.7	+385.7%	12.6
Net income (including non-controlling interests)	MEUR	63.1	52.6	+20.0%	274.8
Cash flow from operating activities	MEUR	147.7	167.5	-11.8%	366.6
Capital expenditure	MEUR	29.0	16.5	+75.8%	119.5
Equity ratio	%	20.1	19.2	-	21.7
Liquid funds	MEUR	1,613.0	1,574.7	+2.4%	1,507.1
Net liquidity	MEUR	1,061.0	1,107.0	-4.2%	945.3
Net working capital	MEUR	-254.1	-401.2	+36.7%	-215.8
EBITDA margin	%	8.7	8.3	-	9.0
EBITA margin	%	7.0	6.5	-	7.3
EBIT margin	%	6.3	5.8	-	6.4
Employees (as of end of period; without apprentices)	-	25,247	24,195	+4.3%	25,162

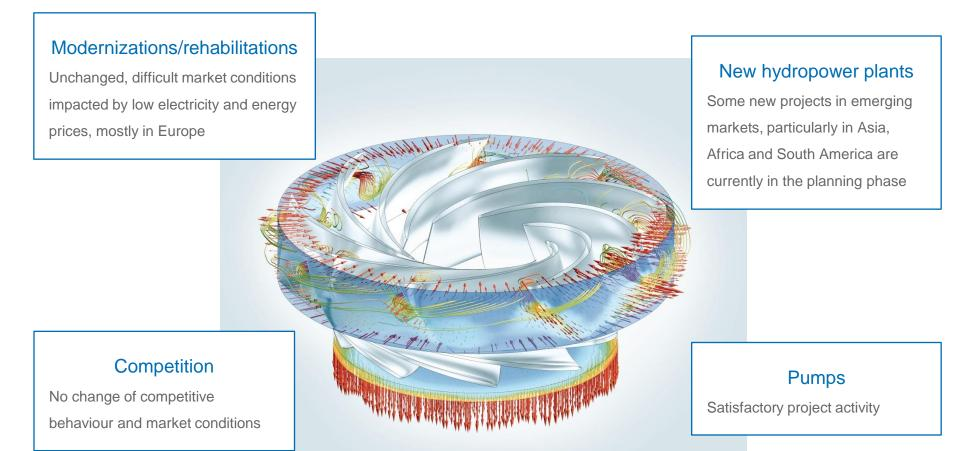
Increase mainly relates to investments at ANDRITZ headquarters in Graz and new office building at Schuler in Göppingen

Increase due to Yadon (1,017) and AWEBA (595)



HYDRO (1)

Investment and project activity remained at a subdued level



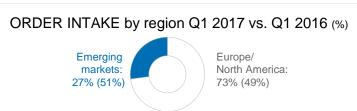
▲ Simulation of a Francis turbine.



HYDRO (2)

Order intake up from very low level, earnings and EBITA slightly down

Unit Q1 2017 Q1 2016 2016 Hydro In a continuing difficult market environment, order intake increased compared Order intake **MEUR** 309.5 252.0 +22.8% 1,500.3 to the very low figure of Q1 2016 Order backlog (as of end of period) **MEUR** 3.184.3 3,440.6 -7.4% 3,269.6 Sales 355.9 367.9 -3.3% **MEUR** 1.752.4 -7.6% **EBITDA MEUR** 29.1 31.5 167.2 EBITDA margin % 8.2 8.6 9.5 **EBITA** 22.1 23.7 **MEUR** -6.8% 127.6 Decline in profitability, mainly due to lower sales EBITA margin % 6.2 6.4 7.3 7,270 7,786 -6.6% Employees (as of end of period; without apprentices) 7,260







PULP & PAPER (1)

Unchanged solid market conditions

Pulp

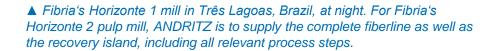
Solid project and investment activity, particularly for modernization of existing pulp mills. No order awards for new pulp mills in Q1 2017.

Paper

Satisfactory market development for tissue and packaging continued.

Competition

Stable competitive environment

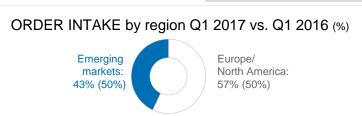


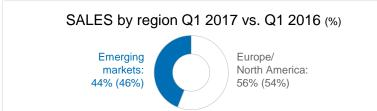


PULP & PAPER (2)

Favorable business development

	ANDRIZ Pulp & Paper	Unit	Q1 2017	Q1 2016	+/-	2016
Satisfactory development of order intake of capital and service business	Order intake	MEUR	653.3	545.6	+19.7%	1,919.5
Scivice business	Order backlog (as of end of period)	MEUR	1,979.4	2,044.8	-3.2%	1,803.3
Sales significantly up	- Sales	MEUR	508.7	457.6	+11.2%	2,094.4
Increase in profitability due to improvement in capital business	EBITDA	MEUR	52.6	46.4	+13.4%	207.7
	EBITDA margin	%	10.3	10.1	-	9.9
	EBITA	MEUR	46.3	40.2	+15.2%	182.2
	EBITA margin	%	9.1	8.8	-	8.7
	Employees (as of end of period; without apprentices)	-	7,672	7,516	+2.1%	7,522







METALS (1): Satisfactory metal forming market

Slight recovery of metal processing market from very low level



▲ Daimler has commissioned two laser blanking lines from Schuler at its pressing plant in Kuppenheim, Germany.



METALS (2)

Solid business development

Unit Q1 2017 Q1 2016 2016 Order intake up in both the metal forming sector (Schuler) and the metal processing Order intake **MEUR** 442.7 299.3 +47.9% 1,551.5 sector. Excluding Yadon and AWEBA, order intake Order backlog (as of end of period) increased by 30% **MEUR** 1,423.6 1,291.3 +10.2% 1,369.0 Strong increase in sales Sales **MEUR** 397.5 333.0 +19.4% 1,598.4 **EBITDA MEUR** 31.0 23.9 +29.7% 141.7 EBITDA margin % 7.8 7.2 8.9 Earnings and profitability **EBITA** 23.2 17.3 **MEUR** +34.1% 115.2 above the level of Q1 2016. mainly due to improvement in EBITA margin 5.2 % 5.8 7.2 the metal processing sector 7,517 6,158 +22.1% 7,608 Employees (as of end of period; without apprentices)

ORDER INTAKE by region Q1 2017 vs. Q1 2016 (%)

Emerging markets: 26% (15%)

Europe/
North America: 74% (85%)

SALES by region Q1 2017 vs. Q1 2016 (%)


Emerging markets: 28% (28%)

Europe/ North America: 72% (72%)



SEPARATION (1)

Investment and project activity remained unchanged



▲ ANDRITZ has developed a new, innovative, product series of filter presses. The SP series is a so-called "air-over-oil" filter press driven exclusively by compressed air.



SEPARATION (2)

Earnings and margin improved from very low levels

Unit Q1 2017 Q1 2016 2016 +/-Separation Order intake practically unchanged compared to last Order intake **MEUR** 154.5 150.5 +2.7% 597.5 year's reference period Order backlog (as of end of period) **MEUR** 386.9 370.9 +4.3% 347.3 Sales 127.1 -2.4% 593.8 **MEUR** 124.1 **EBITDA MEUR** 8.0 4.9 +63.3% 25.8 EBITDA margin % 6.4 3.9 4.3 Increase of earnings and **EBITA MEUR** 5.8 2.7 +114.8% 17.1 profitability from very low levels in Q1 2016 EBITA margin % 4.7 2.1 2.9 2,735 2,788 +1.9% 2,772 Employees (as of end of period; without apprentices)

ORDER INTAKE by region Q1 2017 vs. Q1 2016 (%)

Emerging
markets:
31% (31%)

Europe/
North America:
69% (69%)

SALES by region Q1 2017 vs. Q1 2016 (%)

Emerging markets: 32% (30%)

Europe/ North America: 68% (70%)



Outlook for remainder of 2017

Unchanged sales and earnings guidance compared to end of 2016

ANDRITZ Hydro

Project activity for modernizations and new hydropower stations to continue at subdued level; satisfactory market activity for pumps to continue

ANDRITA Pulp & Paper

Continued good market environment in pulp despite somewhat weaker project activity in South America; solid investment activity for tissue and packaging

ANDRITZ Metals

Satisfactory project activity in metal forming to continue; slight pickup of activity in metal processing from low level

ANDRITA Separation

Unchanged market conditions with reasonable activity in environment and mining; low investment activity in chemical and food

stable +/-

stable +

stable +

stable +

ANDRITZ GROUP 2017E vs. 2016:

- Satisfactory business development
- At least stable sales and stable margins

